International Journal of Engineering & Technology, 7 (4.39) (2018) 699-703



International Journal of Engineering & Technology

Website: www.sciencepubco.com/index.php/IJET



Research paper

Three-Dimensional Analytical Model for the Dispersion of Air Pollutants Emitted from Elevated Point Source with Mesoscale Wind

P v nirmaladevi^{1*}, Lakshminarayanachari k², Pandurangappa c³

¹Department of Mathematics, Kalpataru Institute of Technology, Tiptur-572201,India.

² Department of Mathematics, Sai Vidya Institute of Technology, Rajanukunte, Bangalore – 560064, India.

³ Department of Mathematics, University BDT College of Engineering, Davangere – 577004, India.

Corresponding author Email: pvnirmala.maths@gmail.com

Abstract

A three-dimensional analytical method is evolved to analyze the distribution of air impurities released from raised point of reference in the civic zone in the existence of mesoscale wind along with huge air current. The huge air current and eddy diffusivities are taken as constants. The purpose of developing a model is for better understanding of the physical, chemical and dynamical properties of air pollution and meteorology. The analytical model is solved using the Fourier transform technique, variable separable method and series solution. In an urban area, mesoscale wind prevents the distribution of air impurities in the aerosphere. As a result of this there will be rise in aggregation of impurities in the aerosphere. The aggregation of air impurities is less for the point source which is at the origin in the existence of mesoscale wind as indicated by the research investigation.

Keywords: Analytical method; mesoscale wind; variable wind; point source; pollutant dispersion.

1. Introduction

The natural resources supporting life are air, water, soil and solar energy. Man can survive for a few weeks without food, for a few days without water, but without air, for only a few minutes. Hence air is considered as one of the most vital and precious natural resources. Today most of the natural resources are polluted. The increase in population, transportation and industrialization has resulted in the increase of all kinds of pollutants in the environment. The natural capacity of the environment to endure and maintain development has dwindled in the visage of the everincreasing expulsion of pollutants. The control of air pollution is one of the difficult tasks facing an environmental manager. Both soil and water can be confined and gathered at one place while air cannot be gathered and confined in one place. Hence the control technologies for air pollution have to be at the source before the release of pollutants in to the air. To protect ourselves from contaminants released to the atmosphere, it is better to understand the physical phenomenon involved in the atmospheric pollutant dispersion. In order to reduce the pollutants emission in to the atmosphere it is necessary to monitor air quality constantly. Therefore, precise modeling of pollutants concentration near earth surroundings is significantly important.

Urban heat island produces local wind known as mesoscale wind. It has to be taken into explanation beside the large scale air current to forecast the concentration of air impurities. Griffiths [1] observed that huge air current is insufficient to forecasts atmospheric impurities in civic zone. An analytical model on distribution of air impurities by considering constant air current

velocity was proposed by Verma VS[2] Varma et al [3]studied the distribution of air impurities with variable wind velocity. Sharan et al. [4], [5]outline the mathematical modeling structure of atmospheric distribution. All these models are analytical models and they are not measured the consequences of mesoscale air current in an urban zone. Chandler [6] pointed out that close to the centre of heat islet the erect amalgamation would be enhanced by mesoscale air current. Dilley and Yen [7] have presented a mathematical method for the distribution of atmospheric pollutant in the presence of mesoscale wind for a line source. Pandurangappa C and Lakshminarayanachark K [8], [9], [10], [11], [12], [13], [14], [15], [16] have made a thorough study on the consequences of mesoscale wind on the distribution of air impurities using numerical model. Some of the authors have studied the health disorders due to air pollution. Pope et al.[17] showed that respirable particulate air pollution causes persistent respiratory disease and also increases the mortality rate. However these works did not compact with the consequences of mesoscale air current for the point source. In view of this, we develop an analytical method for the distribution of air pollutants released from an elevated point reference in the presence of mesoscale air current generated by city heat island.

2. Mathematical model formulation

Basic equation describing distribution of pollutants in the ambience based on the gradient transport theory is



$$\frac{\partial c}{\partial t} + u \frac{\partial c}{\partial x} + v \frac{\partial c}{\partial y} + w \frac{\partial c}{\partial z} = \frac{\partial}{\partial x} \left(k_x \frac{\partial c}{\partial x} \right) + \frac{\partial}{\partial y} \left(k_y \frac{\partial c}{\partial y} \right) + \frac{\partial}{\partial z} \left(k_z \frac{\partial c}{\partial z} \right) - \alpha C$$
(1)

Where C is the congregation of pollutants in the atmosphere u, v, w and k_x, k_y, k_z are the wind speed and diffusivities in x, y, z directions. α is the removal rate of the air pollutant due to some natural mechanism.

The corporal problem consists of a point source elevated at a distance h_S mts from the ground. We suppose that the air impurities are emitted at steady speed from the point reference. The pollutants are transited parallel to huge scale air current and horizontally plus vertically by the local air current called mesoscale wind. The centre of warm islet is considered at origin, (x = 0, y = 0). The concentration distribution was computed up to the preferred downwind length $l = 5 \ km$ i.e., $0 \le x \le l$

While formulating mathematical model the following assumptions are made:

- (i) The pollutants are emitted from the point source at a constant rate.
- (ii) Steady state conditions are measured, i.e., $\frac{\partial C}{\partial t} = 0$.
- (iii) x -axis is slanting towards the mean wind (u = Uandv = 0).
- (iv) The parallel transfer by the air current dominates over parallel distribution, i.e., $u\frac{\partial c}{\partial x}>>\frac{\partial}{\partial x}\Big(k_x\frac{\partial c}{\partial x}\Big)$. (v) Removal mechanism of pollutants is neglected i.e., $\alpha=0$.
- (v) Removal mechanism of pollutants is neglected i.e., $\alpha = 0$. Under the above assumptions, equation (1) takes the following form.

$$U(x)\frac{\partial c}{\partial x} + w(z)\frac{\partial c}{\partial z} = k_y \frac{\partial^2 c}{\partial y^2} + k_z \frac{\partial^2 c}{\partial z^2}$$
 (2)

Where x, y, z are the Cartesian co-ordinates, U(x) is the air current velocity in the xdirection which varies with the downwind distance. It is assumed in the form

$$U(x) = U_0(1 - ax),$$

where U_0 is the mean wind velocity.

 $W(z) = U_0 az$ represents wind speed in the z direction. Typically $k_y > k_z$ in the atmosphere.

The boundary conditions for the equation (2) are taken as follows:

(1) The pollutant is liberated from lofty point reference with intensity Q located at the point $(0,0,h_s)$

$$C(x,y,z) = \frac{Q\delta(y)\delta(z-h_s)}{U(x)}, \qquad x = 0, \ 0 \le h_s \le H$$
 (3)

Where δ is the Dirac delta function, h_s is the stack height and H is the mixing height.

(2) Far off from the point source in cross wind direction the concentration of pollutants is zero. i.e.,

$$C(x, y, z) = 0$$
when $y \to \pm \infty$ (4)

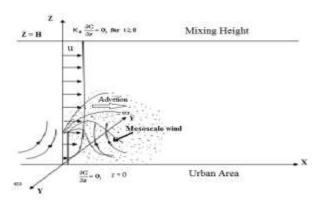
(3) The pollutants are reflected at the ground surface. i.e.,

$$\frac{\partial c}{\partial z} = 0 \qquad at \quad z = 0 \tag{5}$$

(4) There is no diffusion flux at the vertical height H from the ground surface.

$$k_z \frac{\partial c}{\partial z} = 0 \text{at} z = H$$
 (6)

In the present work, the large scale wind velocity is taken as constant. i.e., $u = U_0$. It is presume that the parallel mesoscale wind fluctuate in the similar vertical manner as u. The vertical



mesoscale air current w(z) can be identified by integrating the continuity equation

$$u_e = -aU_0x$$

 $w_e = aU_0z$

ais the proportionality constant.

$$U(x) = u + u_e = U_0(1 - ax)$$

$$w_e = a U_0 z$$

3. Method of solution

The partial differential equation (2) describing the distribution of air pollutant and the boundary conditions are made non dimensional by using the following dimension less parameters:

$$x^* = \frac{K_{z_0}x}{U_0H^2}, y^* = \frac{y}{H}, z^* = \frac{z}{H}, U^* = \frac{U}{U_0}, C^* = \frac{U_0H^2C}{Q},$$

$$\beta^* = \frac{K_y}{K_{z_0}}, \gamma^* = \frac{K_z}{K_{z_0}}, \delta(y^*) = H\delta(y), \alpha^* = \frac{U_0H^2a}{K_{z_0}}.$$
 (2)

Where U_0 is the reference wind velocity and K_{z0} is the reference diffusivity. Equation (2) and the boundary conditions (3) - (6) are put in the non dimensional form on dropping asterisk (*).

$$(1 - ax)\frac{\partial c}{\partial x} + az\frac{\partial c}{\partial z} = \beta \frac{\partial^2 c}{\partial y^2} + \gamma \frac{\partial^2 c}{\partial z^2} - \alpha C$$
 (7)

$$C = \frac{\delta(y)\delta(z-h_s)}{(1-ax)} \quad at \quad x = 0$$
 (8)

$$C = 0$$
 when $y \to \pm \infty$ (9)

$$\frac{\partial c}{\partial z} = 0 \qquad at \quad z = 0 \tag{10}$$

$$\frac{\partial c}{\partial z} = 0 \qquad at \qquad z = 1 \tag{3}$$

We solve equation (7) along with the equations (8) - (11) by using Fourier transform method. Taking Fourier transform of equation (7) with respect to y, we get

$$(1-ax)\frac{\partial \bar{C}}{\partial x} + p^2\beta \bar{C} = \gamma \frac{\partial^2 \bar{C}}{\partial z^2} - az \frac{\partial \bar{C}}{\partial z}$$
 (12)

(4)

Where $\bar{C} = \bar{C}(x, p, z)$ is the Fourier transform of C = C(x, y, z) with respect to y and p is the corresponding Fourier transform parameter. Taking Fourier transform of (8) - (11), the boundary conditions become:

$$\bar{C} = \frac{\delta(z - h_s)}{(1 - ax)} \quad at \quad x = 0$$
 (13)

$$\bar{C} = 0$$
 when $y \to \pm \infty$ (14)

$$\frac{\partial \bar{c}}{\partial z} = 0 \qquad at \qquad z = 0 \tag{15}$$

$$\frac{\partial \bar{c}}{\partial z} = 0 \qquad at \qquad z = 1 \tag{16}$$

Again, equation (12) is solved by variable separable method. Assume trial solution as,

$$\bar{C} = X(x)Z(z) \tag{17}$$

Where X(x) is a function of only x and Z(z) is a function of only

Using equation (17) in equation (12) we obtain two ordinary differential equations:

$$\frac{(1-ax)}{x}\frac{dx}{dx} + (p^{2}\beta + \lambda^{2}) = 0$$
 (18)

$$\gamma \frac{d^2 Z}{dz^2} - aZ \frac{dZ}{dz} + \lambda^2 Z = 0 \tag{19}$$

Where λ^2 is a separation constant.

Solution of equations (18) and (19) are respectively given by

$$X = C_1 (1 - ax)^{\frac{p^2 \beta + \lambda^2}{a}}$$
 (20)

$$Z = a_0 f(z) + a_1 g(z) (21)$$

Where a_0 , a_1 and C_1 are arbitrary constants and

Where
$$a_0$$
, a_1 and C_1 are arbitrary constants and
$$f(z) = 1 - \frac{\lambda^2}{2! \ \gamma} z^2 - \frac{\lambda^2 (2a - \lambda^2)}{4! \ \gamma^2} z^4$$
$$- \frac{\lambda^2 (2a - \lambda^2)(3a - \lambda^2)}{6! \ \gamma^3} z^6 - \dots$$
$$g(z) = z + \frac{(a - \lambda^2)}{3! \ \gamma} z^3 + \frac{(a - \lambda^2)(3a - \lambda^2)}{5! \ \gamma^2} z^5$$
$$+ \frac{(a - \lambda^2)(3a - \lambda^2)(5a - \lambda^2)}{7! \ \gamma^3} z^7$$

Therefore, substituting the values of X(x) from equation (20) and Z(z) from equation (21) in equation (17), we get

$$\bar{C} = (1 - ax)^{\frac{p^2\beta + \lambda^2}{a}} [a_0 f(z) + a_1 g(z)]$$
(22)

Where C_1 is taken as 1, without any loss of generality. Now, using the boundary conditions

$$\frac{\partial \bar{c}}{\partial z} = 0, z = 0 \text{ and } \frac{\partial \bar{c}}{\partial z} = 0, z = 1 \text{we get} N = \frac{f'(1)}{f(1)}$$
 (23)

Again, using the boundary condition $\bar{C} = \frac{\delta(z-h_s)}{(1-ax)}$, x = 0 and as well as applying

$$\int_0^1 \delta(z - h_s) f_n(z) dz = f_n(h_s)$$
 and
$$\int_0^1 z^p f_m(z) f_n(z) dz = 0, m \neq n, \text{ the solution is given by}$$

$$\bar{C} = (1 - ax)^{\frac{p^2 \beta + \lambda^2}{a}} \frac{f(h_s)}{p} f(z)$$
 (24)

Where $p = \int_0^1 f^2(z) dz$.

Finally, taking the inverse Fourier transform of (24), we get

$$C = 0.28209 \sqrt{\frac{a}{\beta \log(\frac{1}{1-a \, x})}} (1-ax)^{\frac{\lambda^2}{a}} \frac{f(h_s) \ f(z)}{p} \ \exp\left(\frac{a \, y^2}{4 \, \beta \log(1-a \, x)}\right)$$
 (25)

Results and discussion

A three-dimensional analytical method to calculate surrounding atmospheric congregation of impurities all along the down-wind and vertical distance discharged from an elevated point reference is presented. The problem was solved by the method of separation of variables, Fourier transform and series solution has been used. By drawing graphs we analyze the result for pollutant concentration with and without mesoscale wind for different heights (z = 0.3, z = 0.6, z = 0.9) in the direction of wind blowing. It is observed that the concentration decreases as xincreases. It is also observed that the concentration of pollutants is more when the crosswind distance y = 0 and x = 0, when compared with the concentration at crosswind distance y = 2and x = 0, because the source is at y = 0.

We find the consequences of various parameters on distribution of air impurities the congregation profile in non-dimensional form is calculated with the help of equation (25).

The parametric values used in the analysis are:

$$\beta = 10$$
, $\gamma = 1$, $h_s = 0.2$, $k_z = 0.01$

The figures 1, 2 and 3 demonstrates that the rate of change of concentration profile in the direction of wind blowing for different crosswind distances in the presence and absence of mesoscale wind at the upright distance z = 0.3, 0.6, and 0.9. From the graphs we observe that concentration decreases as downwind distance x increases. It is also observed that the concentration of pollutants is more when the crosswind distance y = 0 and x = 00, when compared with the concentration at crosswind distance y = 2 and x = 0. This is because the point source is kept at x = 00, y = 0 and $z = h_s$. Also we observed that the concentration of pollutants is less in the presence of mesoscale air current in contrast to the absence of mesoscale air current. The reason for this is the horizontal constituent of mesoscale air current against the large scale air current for x > 0.

Figure 4 (a) and 4(b) demonstrates the concentration profile with downwind distance for different crosswind distances at a vertical distance z = 0.3. The figure depicts that the concentration decreases for the increasing values of cross wind distance as we move to the left or right of the origin.

Figure 5 demonstrates the concentration versus crosswind distance in the presence of mesoscale wind. The point source is at x = 0, y = 0 and height hs = 0.2 m. From the graph we observed that the attentiveness of the pollutant is more near the origin and decreases in bothe the directions as crosswind distance increases and it becomes zero at certain cross wind distance.

Figure 6 demonstrates the variation of concentration prof(22) with vertical distance for different crosswind distance. From the figure we observed that the concentration decreases as vertical distance increases also we observed that concentration of pollutants is less for the increase of crosswind distance.

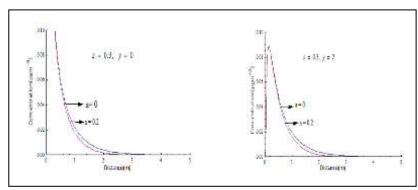


Fig 1: Variation of concentration profile with downwind distance for different crosswind distances in the presence and absence of mesoscale wind at the vertical distance z = 0.3.

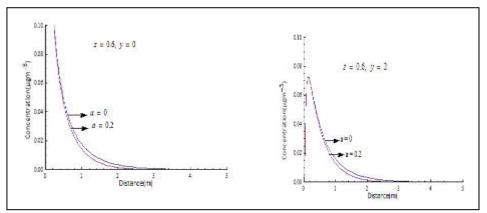


Fig. 2: Concentration versus downwind distance for different crosswind distance at the vertical distance z = 0.6

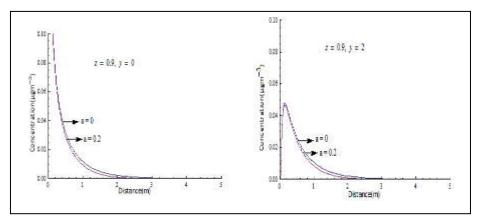


Fig. 3: Variation of concentration profile with downwind distance for difference crosswind distance at the upright distance z = 0.9.

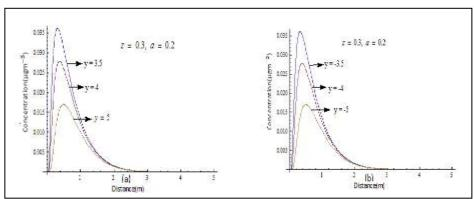


Fig. 4: Variation of concentration profile with downwind distance for various crosswind distances at the vertical distance z = 0.3.

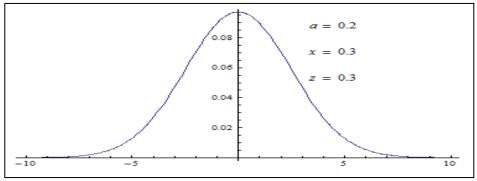


Fig. 5: Disparity of concentration profile with crosswind distance in the existence of mesoscale wind at the downwind distance x = 0.3 and vertical distance z = 0.3

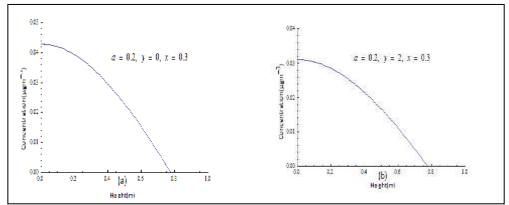


Fig. 6: Variation of concentration profile with vertical distance for different crosswind distance y = 0, y = 1, at x = 0.3.

5. Conclusion

In this model we studied the consequences of mesoscale air current on the distribution of atmospheric pollutants liberated from the point source in an urban area. We analyze the result for the distribution of air pollutants along downwind, crosswind and vertical distance. The concentration of pollutants decreases with increase in downwind distance and it becomes negligible at x=3. Also the model shows that the congregation of atmospheric impurities is less in the presence of mesoscale air current when compared in its absence. The reason for this is, the centre of heat island is at (0,0,hs).

Acknowledgement

My sincere thanks to my guide Dr. Pandurangappa sir who has given his valuable time, knowledge and guidance to carryout this research work also I extend my sincere thanks to all the faculties of Department of Mathematics UBDTCE. Also I acknowledge my sincere thanks to Dr. Lakshminarayanachari K who have helped me in all respect. Without having a friend who always and without fail provides intellectual companionship with so much honesty and dedication. I would like to thank my friend Dr. Chandrakala and Jayanna sir for your continuous support in life and for the extensive support for this research work.

References

- Griffiths, J.F.," Problems in urban air pollution", in: AIAA 8th Aerospace Science Meeting, AIAA, New York, 1970, 70-112,
- [2]. Verma, V.S., "An analytical approach to the problem of dispersion of an air pollutant with constant wind velocity and constant removal rate", Journal of international academy of physical sciences, 15, 2011, 43-50.
- [3]. Verma, V.S., Uma Srivastava, Bhandari, P.S., "A Mathematical Model on Dispersion of Air Pollutants", International Journal of Sciences and Research, 4(12), 2015, 1904-1907.

- [4]. Maithili Sharan, M.P Singh, and A.K.Yadav, "Mathematical model for atmospheric dispersion in low winds with eddy diffusivities as linear functions of downwind distance", Atmospheric Environment, 29:16, 1995, 1137-1145.
- [5]. Maithili Sharan and A. K. Yadav, "Atmospheric model for the dispersion of air pollutant in low wind conditions", Atmospheric Environment, 30, 1996, 1209-1220.
- [6]. Chandler, T.J., "Discussion of the paper by MARSH and FPSTER, The bearing of the urban temperature field upon urban pollution patterns", Atmospheric Environment, 2, 1968, 619-62.
- [7]. Dilley, J.F., Yen, K.T., "Effect of mesoscale type wind on the pollutant distribution from a line source", Atmospheric Environment, 5, 1971, 843-851.
- [8]. Pandurangappa, C., Lakshminarayanachari, K., "Mathematical model for an area source and the point source in an urban area", International Journal of Research in Engineering and Technology, 1, 2012, 20-28.
- [9]. Pandurangappa, C., Lakshminarayanachari, K., M. Venkatachalappa., "Effectof Mesoscale Wind on the Pollutant Emitted from an Area Source of Primary and Secondary Pollutants with Gravitational Settling velocity", International Journal of Emerging Technology and Advanced Engineering, 2, 9, 2012, 325-334.
- [10]. Pandurangappa, C., Lakshminarayanachari, K., "Removal of Pollutants by Gravitational Settling and Leakage velocity with Large and Mesoscale Winds on the Pollutant Distribution Emitted from an Area Source", International Journal of Advances in Science and Technology, 4, 5, 2012, 64-95.
- [11] Pandurangappa, C., "Effect of Gravitational Settling on the Pollutant Emitted from an Area Source along with the Point Source on the Boundary", International Journal of Emerging trends in Engineering and Development, 6, 2012, 539-556.
- [12]. Pandurangappa, C., "Effect of Mesoscale Wind on the Pollutant Distribution Emitted from an Area Source of Primary and Secondary Pollutants with Point Source on the Boundary", International Journal of Emerging trends in Engineering and Development, 6, 2, 2012, 539-556.
- [13]. Pandurangappa, C., Krishna, S., Lakshminarayanachari, K., Sujit Kumar Khan, "Effect of Mesoscale Type Wind and Chemical Reaction On the Pollutant Distribution Emitted from a Line Source", International Journal of Emerging trends in Engineering and Development, 6, 2, 2012, 557-563.
- [14] Anjaneyulu , Y., Air Pollution And Control Technologies. Allied Publishers Pvt. Ltd. 2002.
- [15]. Pasquill, F., Smith, F.B., Atmospheric Diffusion. John Wiley & Sons. 1983.