

International Journal of Engineering & Technology

Website: www.sciencepubco.com/index.php/IJET

Research paper



Degradation of Acid Orange II by Heterogeneous Fenton-like Reaction Using Clay Supported Fe₃-_xMo_xO₄ Composite Catalyst

Rasyidah Alrozi^{1,2,*}, Nor Aida Zubir^{1,2,*}, Aisyah Aina Jumain¹, Norhamimi Shafika Zainun¹, Mohammad Khairul Azam Selamat¹, Norhaslinda Nasuha^{1,2}, Hawaiah Imam Maarof³, Mohamad Anuar Kamaruddin^{4,5}

¹Faculty of Chemical Engineering, Universiti Teknologi MARA, Cawangan Pulau Pinang, 13500 Pulau Pinang, Malaysia ²Hybrid Nanomaterials, Interfaces & Simulation (HYMFAST), Faculty of Chemical Engineering, Universiti Teknologi MARA, Cawangan Pulau Pinang, 13500 Pulau Pinang, Malaysia

³Faculty of Chemical Engineering, Universiti Teknologi MARA, 40450 Shah Alam, Selangor, Malaysia
⁴Environmental Technology Division, School of Industrial Technology, Universiti Sains Malaysia, Penang, Malaysia
⁵Center of Excellence Geopolymer and Green Technology (CEGeoGTech), School of Materials Engineering, Universiti Malaysia Perlis (UniMAP), Perlis, Malaysia

^{*}Corresponding author E-mail: rasyidah.alrozi@ppinang.uitm.edu.my, noraida709@ppinang.uitm.edu.my

Abstract

In this study, investigations on four different types of clays as catalyst support and the influence of its loading in relation with catalytic performance of the resultant composite catalysts are performed. The inherent catalytic activity of MKSF, MK10, bentonite and kaolin as catalyst supports have been tested in the oxidative degradation of AOII as the model pollutant. The highest AOII degradation was exhibited by MKSF that followed by bentonite, kaolin and MK10. Therefore, MKSF has been chosen as the catalyst support to immobilize the active sites of $Fe_{3^{-0.4}}Mo_{0.4}O_4$ catalyst. The MKSF loading were varied at x = 0, 20, 40, 60 and 80 wt%, respectively. Interestingly, $Fe_{3^{-0.4}}Mo_{0.4}O_4$ -MKSF(80wt%) has shown superior catalytic performance up to 98.8% of AOII removal in comparison to the Fe_3O_4 and $Fe_{3^{-0.4}}Mo_{0.4}O_4$ -catalysts. Meanwhile, the second-order reaction kinetic model well described AOII degradation and its rate increased in the order of Fe_3O_4 > $Fe_{3^{-0.4}}Mo_{0.4}O_4$ - $Fe_{3^{-0.4}}Mo$

Keywords: Composite, Fenton-like, MKSF Clay, Fe_{3-x}Mo_xO₄, Acid Orange II

1. Introduction

Advanced oxidation processes (AOPs) have been widely used as an efficient treatment of industrial wastewater containing pollutant that can be harmful to the environment. Among the AOPs, Fenton reaction which comprises of a reaction between the hydrogen peroxide and iron ions/salts generates hydroxyl radicals (·OH) with powerful oxidizing capacity that able to decompose many organic pollutants [1][2]. However, the homogeneous Fenton process possessed several drawbacks: (i) iron ions need to be removed from the system at the end of the reaction, which contributes to high cost, reagents and time; (ii) it is limited by a narrow pH range (pH 2-3); and (iii) iron ions cannot be regenerated due to the complexation with some iron complexing reagents, such as phosphate anions and some intermediate oxidation products [3]. Due to disadvantages of homogeneous Fenton reaction, the heterogeneous Fenton reaction had gained deliberation acceptance because of their highly efficient activity, wide pH application and durability [4]. Nevertheless, heterogeneous iron oxide Fenton catalyst usually have lower activities in decomposing H_2O_2 than their homogeneous counterparts do and some of them have poor stability due to metal leaching in oxidation conditions [5]. Therefore, the development

of the Fe-based composite catalysts with good performance and stability remains a challenge.

Substitution of transition metal into iron oxides has been known as an effective approach in improving the catalytic activity of iron oxides in the Fenton-like reaction for degrading organic pollutants [6]. The substitution of transition metal such as molybdenum, manganese, cobalt, chromium, nickel, copper, vanadium, zirconium into the iron oxide catalysts have been applied as it can actively modify the redox properties as well as influencing their resultant catalytic stability in promoting high degradation performances [2][3][6], [7][8][9][10]. Lu et al. [10] found that iron molybdate $(Fe_2(MoO_4)_3)$ exhibited high catalytic activity, excellent stability, and good reusability on the degradation of rhodamine B. Tian et al. [11] reported that Mo-containing system has low point of zero changes (PZC) values and thus, Mo- and Fe-containing compounds are possible to be used as solid acid Fenton-like catalysts. The low PZC value is important as it possesses an acidic condition on Fenton-like reaction. In addition, Mo(O₂)₄ was claimed to be reacted with H₂O₂ to form molybdenum (Mo) complex, which known as a strong oxidant to oxidize the organic pollutants [12].

Instead of substitution method, a good selection of catalyst support also plays an important role in the enhancement of the

Copyright © 2018 Authors. This is an open access article distributed under the <u>Creative Commons Attribution License</u>, which permits unrestricted use, distribution, and reproduction in any medium, provided the original work is properly cited.

catalytic activity of iron oxides performances as well. The incorporation of irons into different supports have been studied such as zeolites [13][14], silica [15][16] and activated carbon [17]; whilst clays are also appearing as an attractive alternative [18][19][20]. The use of clays as catalyst support was governed by their high specific surface areas, cheap, abundant and low ironleaching rate. Moreover, the immobilization of iron oxide on clays plausible to improve the dispersion of the iron oxide throughout the clay matrix which able to circumvent the iron oxide aggregation as well as agglomeration issues [19]. Therefore, the objectives of this study were to investigate the inherent catalytic activity of four clays (MKSF, MK10, bentonite and kaolin) to be used as an auspicious catalyst support and also the effect of the clay loading on the catalytic activity of Acid Orange II (AOII) dye degradation in heterogeneous Fenton-like reaction. The kinetic study of the resultant catalysts will be evaluated as well.

2. Material and Experimental Procedure

2.1. Synthesis of clay supported Fe_{3-x}Mo_xO₄ (Fe_{3-x}Mo_xO₄-MKSF) composite catalyst

Initially, Fe_{3-0.4}Mo_{0.4}O₄ was prepared by mixing of 10 mL of 0.05 mol/L (NH₄)₆Mo₇O₂₄.4H₂O and 40 mL of 0.05 mol/L FeCl₃.6H₂O. The weight ratio of appropriate molybdenum and iron was at 0.4: 1. The mixture was heated at 90°C using the double boiling technique while continuously stirred for 10 min. Then, 1M NaOH was added dropwise into the mixture until it reached pH 4. After that, clay at 20 wt% was added into the mixture and stirred for 15 min until well dispersed. The reason of adding clay at pH 4 is to prevent any probability of the clay stacking together which can reduce the effective surface of the clay [21]. The NaOH was continued to be added dropwise until reaching pH 10. The mixture was left for an aging process for 1 hour. Then, the formed precipitates were centrifugally separated at 400 rpm for 10 min and washed by distilled water and ethanol several times. After washing, the samples were dried in an oven at temperature 90°C for 24 hours. The dried sample in the form of solid was further calcined in air atmosphere at 300 °C for 2 hours with a ramping rate of 10°C/min. The analogous procedures were repeated to produce a different MKSF clay loading at x=40, 60 and 80 wt%, respectively.

2.2 Catalytic performances

The catalytic performances of the resultant catalysts were performed by adding 0.01 g/L of clay or composite catalysts (Fe_{3^{-0.4}}Mo_{0.4}O₄-MKSF) into 100 mL of 35 mg/L AOII solution at pH 3. 1 M of NaOH and 1 M of HCl were used for the pH adjustment. The reactions were initiated by adding 20 mM of H₂O₂ into the suspension and stirred at 210 rpm. The samples were withdrawn at every 15 min interval. The collected samples were filtered using 0.2 µm syringe filters and immediately analysed using a portable spectrophotometer (Hach DR 2700) at a maximum wavelength of 484 nm [22].

3. Result and Discussion

Fig. 1 shows the degradation profile of AOII using four different types of clay; MKSF, MK10, bentonite and kaolin in the oxidative degradation of AOII solution. The actual degradation performance of all the clays were determined with the presence of H_2O_2 concentration of 20 mM. From the catalytic test, MKSF clay showed superior performance of 98.8% AOII removal. This observation portrayed the unique characteristics of MKSF clay as promising catalyst support which can be ascribed by its physico-chemical properties that was known to be metal-(especially iron)-rich materials [22] and highly porous pillared structures [23]. The naturally presence of iron in MKSF clay led to the decomposition

of oxidant (H₂O₂) in producing reactive radicals during the heterogeneous Fenton-like catalysis. On the other hand, MK10, kaolin and bentonite clay displayed very low dye removal which was at 0.6%, 4.7% and 28.7%, respectively. The oxidation reaction may be inhibited due to the presence of originally inactive Fe species like Hematite phase (α -Fe₂O₃) as reported elsewhere [24][25]. Therefore, due to the excellent AOII degradation performance using MKSF clay, it has been chosen as the catalyst support to immobilize the active sites for Fe₃-_{0.4}Mo_{0.4}O₄ catalyst in this study.

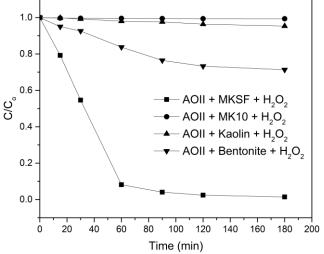


Fig. 1: Degradation profile of AOII on MKSF, MK10, Kaolin and Bentonite in catalytic test

The removal efficiency of AOII using Fe3-0.4Mo0.4O4-MKSF at varies MKSF loading (0, 10, 20, 40, 60 and 80 wt%) for both catalytic and adsorption tests are illustrated in Fig. 2. From the catalytic test, the AOII removal was significantly being oxidised at the composite' composition of 80 wt% MKSF loading compared to others loading. The presence of MKSF has improved the catalytic activity by 85% compared to the pristine $Fe_{2.6}Mo_{0.4}O_4$ catalyst (absence of MKSF). In fact, a marginal difference of AOII removal performance $(\pm 75\%)$ was observed between the catalytic activity and adsorption capacity at the same MKSF loading (x=80wt%), which infers to the prevalence of catalysis rather than adsorption during the reaction. It can be seen that the AOII degradation was significantly enhanced in the presence of MKSF clay and H₂O₂ due to the high formation of reactive radicals during the heterogeneous Fenton-like reaction [24][25][26]. Interestingly, the oxidative degradation of AOII solution were favourable in the presence of Fe_{3-0.4}Mo_{0.4}O₄-MKSF composite catalysts at higher MKSF loading of more than 60 wt% instead of the low loading.

The catalytic properties of Fe3-0.4Mo0.4O4-MKSF(80wt%) catalyst was further evaluated by time-based profiling for the oxidative degradation of AOII solution within 180 min. The degradation profiling of Fe_{3-0.4}Mo_{0.4}O₄-MKSF(80wt%), Fe_{3-0.4}Mo_{0.4}O₄ and Fe₃O₄ were tested in the heterogeneous Fenton-like reaction as illustrated in Fig. 3. For Fe₃O₄ catalyst, the reaction was clearly taking placed within the first 30 min but then no further degradation of AOII dye was observed for the next 150 min. A similar pattern of AOII degradation profile was observed for Fe_{3-0.4}Mo_{0.4}O₄ catalyst but with slightly higher of AOII degradation as compared to Fe₃O₄ at the end of 180 min. The results indicated that both catalysts are already saturated and deactivated after the first 30 min of reaction. However, such deactivation issue was circumvented once Fe3-04Mo04O4 catalysts were being immobilised onto and/ or within the MKSF clay matrix by having 98.8% AOII removal in 180 min of reaction. This phenomenon can be explained due to the synergistic effect between the properties of MKSF clays as the catalyst support as well as the incorporated iron and molybdenum species of the heterogeneous catalyst [27].

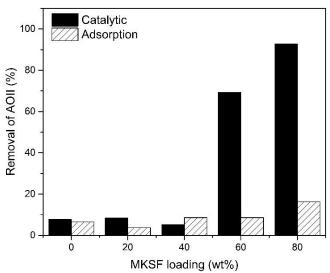


Fig. 2: AOII removal by adsorption catalytic Fenton-like reaction using $Fe_{3^{-}0.4}Mo_{0.4}O_4$ catalyst at varies MKSF loading (wt%)

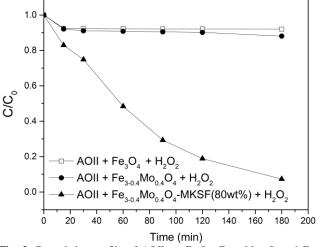


Fig. 3: Degradation profile of AOII on Fe_3O_4 , $Fe_{3^-0.4}Mo_{0.4}O_4$ and $Fe_{3^-0.4}Mo_{0.4}O_4$ -MKSF(80wt%) in catalytic test. Experimental conditions: AO7 35 mg/L, H_2O_2 20mM, catalyst 0.1g/L and pH 3.

Kinetic models were employed to analyse the AOII degradation behaviour generated by Fe_3O_4 , $Fe_{3^-0.4}Mo_{0.4}O_4$ and $Fe_{3^-0.4}Mo_{0.4}O_4$ -MKSF(80wt%) catalysts. The kinetic analysis was conducted using the data within 30 min of reaction. It is known that dye degradation via the heterogeneous Fenton-like reaction follows two kinetic models: first-order and second-order. Both model equations can be derived from nth order kinetics equations [28](equations (1)-(4)).

First-order reaction:

$$\frac{dC}{dt} = -kC^n \tag{1}$$

$$\ln\left(\frac{C_o}{C_t}\right) = k_1 t \tag{2}$$

Second-order reaction:

$$\frac{dC}{dt} = -k_2 C^2 \tag{3}$$

$$\frac{1}{C_1} - \frac{1}{C} = k_2 t \tag{4}$$

where C_t is the AOII concentration at time t (min), C_o is the initial concentration of AOII, and k_1 and k_2 denote the first-order and second-order reaction constants, respectively.

Both kinetic model constants and linear regression coefficients are summarised in Table 1. As seen in Table 1, Fe3-04Mo04 -MKSF (80wt%) catalyst showed better linear regression coefficients as compared to Fe_3O_4 and $Fe_{3^{-}0.4}Mo_{0.4}O_4$ catalysts. It was also demonstrated that the AOII degradation kinetic using Fe3-04Mo04O4-MKSF(80wt%) catalyst seems to follow the second-order kinetic model which suggests that the reaction mainly occurs at the surface of the catalyst [29]. The immobilized active sites ($\equiv Fe^{3+}$, $\equiv Fe^{2+}$, $\equiv Mo^{6+}$) [6] might be concentrated on the catalyst surface whist •OH radicals are generated locally within the catalyst surfaces' vicinity [30]. The reaction kinetic constants both models are increased in the order for of $Fe_{3}O_{4}$ > $Fe_{3-0.4}Mo_{0.4}O_{4}$ > $Fe_{3-0.4}Mo_{0.4}O_{4}$ -MKSF(80wt%) indicates that the reaction rate is increased as the catalyst is substituted with molybdenum and immobilized onto MKSF clay. The used of MKSF as a catalyst support to immobilize Fe3-0.4Mo0.4O4 catalyst led to enhance the catalytic activity of resultant catalyst in degrading the AOII solution by sustaining its catalytic activity throughout the heterogeneous catalysis.

 Table 1: First-order and second-order kinetic model constants and linear regression coefficients

Catalysts	First-order kinetic		Second-order kinetic	
	k_{I}	R^2	k_2	R^2
Fe ₃ O ₄	0.0031	0.838	0.0001	0.841
Fe ₃ - _{0.4} Mo _{0.4} O ₄	0.0062	0.750	0.0002	0.750
Fe ₃ - _{0.4} Mo _{0.4} O ₄ -MKSF (80wt%)	0.0097	0.972	0.0003	0.983

4. Conclusion

MKSF clay has shown auspicious performance as catalyst support for Fe3-0.4Mo0.4O4 catalyst compared to MK10, bentonite and kaolin. Fe3-0.4Mo0.4O4-MKSF(80wt%) has successfully degraded 98.8% of AOII solution. The presence of MKSF clay and H₂O₂ led to the enhancement of catalytic activity due to the high formation of •OH reactive radicals during the heterogeneous Fenton-like reaction process. The AOII degradation kinetic using Fe3-0.4Mo0.4O4-MKSF(80wt%) catalyst followed second-order kinetic model which suggests that the reaction mainly occurs at the surface of the catalyst. The reaction kinetic constants are increased in the order of Fe₃O₄>Fe₃-0.4Mo_{0.4}O₄>Fe₃-0.4Mo_{0.4}O₄-MKSF(80wt%) for both of first and second kinetic models indicates the improvement of reaction rate as the catalyst been substituted with molybdenum and immobilized onto MKSF clay. Hence, it can be concluded that the use of MKSF clay as catalyst support provides a positive influence in enhancing the overall catalytic performance of Fe3-0.4Mo0.4O4 catalyst during the Fentonlike reaction as well as the degradation kinetics of organic pollutants.

Acknowledgement

The authors gratefully acknowledged the Ministry of Higher Education Malaysia (MOHE) and Universiti Teknologi MARA (UiTM) for financial support under the Fundamental Research Grant Scheme (600-IRMI/FRGS 5/3 (110/2016)).

References

- J. Li, Z. Ai, L. Zhang, Design of a neutral electro-Fenton system with Fe@Fe2O3/ACF composite cathode for wastewater treatment, J. Hazard. Mater. 164 (2009) 18–25.
- [2] C. Su, W. Li, M. Chen, Z. Huang, L. Wu, Effect of ironmanganese-sepiolite as heterogeneous Fenton-like catalyst on the performance and microbial community of anaerobic granular

sludge treatment system, Bioresour. Technol. 200 (2016) 1065-1072.

- [3] J. Deng, J. Jiang, Y. Zhang, X. Lin, C. Du, et al., FeVO4as a highly active heterogeneous Fenton-like catalyst towards the degradation of Orange II, Appl. Catal. B Environ. 84 (2008) 468–473.
- [4] Z. Yaping, H. Jiangyong, Photo-Fenton degradation of 17βestradiol in presence of α-FeOOHR and H2O2, Appl. Catal. B Environ. 78 (2008) 250–258.
- [5] M. Hartmann, S. Kullmann, H. Keller, Wastewater treatment with heterogeneous Fenton-type catalysts based on porous materials, J. Mater. Chem. 20 (2010) 9002–9017.
- [6] P. Gao, Y. Song, M. Hao, A. Zhu, H. Yang, et al., An effective and magnetic Fe2O3-ZrO2catalyst for phenol degradation under neutral pH in the heterogeneous Fenton-like reaction, Sep. Purif. Technol. 201 (2018) 238–243.
- [7] R.C.C. Costa, M. De Fátima Fontes Lelis, L.C.A. Oliveira, J.D. Fabris, J.D. Ardisson, et al., Remarkable effect of Co and Mn on the activity of Fe3 - xMxO4promoted oxidation of organic contaminants in aqueous medium with H2O2, Catal. Commun. 4 (2003) 525–529.
- [8] G. Wei, X. Liang, Z. He, Y. Liao, Z. Xie, et al., Heterogeneous activation of Oxone by substituted magnetites Fe3-xMxO4(Cr, Mn, Co, Ni) for degradation of Acid Orange II at neutral pH, J. Mol. Catal. A Chem. 398 (2015) 86–94.
- [9] C. Zhou, L. Sun, A. Zhang, X. Wu, C. Ma, et al., Fe3-xCuxO4as highly active heterogeneous Fenton-like catalysts toward elemental mercury removal, Chemosphere. 125 (2015) 16–24.
- [10] Y.S. Lu, Z. Wang, Y.F. Xu, Q. Liu, G.R. Qian, Fe2(MoO4)3 as a novel heterogeneous catalyst to activate persulfate for Rhodamine B degradation, Desalin. Water Treat. 57 (2016) 7898–7909.
- [11] S.H. Tian, Y.T. Tu, D.S. Chen, X. Chen, Y. Xiong, Degradation of Acid Orange II at neutral pH using Fe2(MoO4)3 as a heterogeneous Fenton-like catalyst, Chem. Eng. J. 169 (2011) 31–37.
- [12] H.C. Shi, X.Y. Wang, R. Hua, Z.G. Zhang, J. Tang, Epoxidation of α,β-unsaturated acids catalyzed by tungstate (VI) or molybdate (VI) in aqueous solvents: A specific direct oxygen transfer mechanism, Tetrahedron. 61 (2005) 1297–1307.
- [13] H. Hassan, B.H. Hameed, Oxidative decolorization of Acid Red 1 solutions by Fe-zeolite Y type catalyst, Desalination. 276 (2011) 45–52.
- [14] S. Queirós, V. Morais, C.S.D. Rodrigues, F.J. Maldonado-Hódar, L.M. Madeira, Heterogeneous Fenton's oxidation using Fe/ZSM-5 as catalyst in a continuous stirred tank reactor, Sep. Purif. Technol. 141 (2015) 235–245.
- [15] P. Shukla, S. Wang, H. Sun, H.M. Ang, M. Tadé, Adsorption and heterogeneous advanced oxidation of phenolic contaminants using Fe loaded mesoporous SBA-15 and H2O2, Chem. Eng. J. 164 (2010) 255–260.
- [16] L. Xiang, S. Royer, H. Zhang, J.M. Tatibouët, J. Barrault, et al., Properties of iron-based mesoporous silica for the CWPO of phenol: A comparison between impregnation and co-condensation routes, J. Hazard. Mater. 172 (2009) 1175–1184.
- [17] F. Duarte, V. Morais, F.J. Maldonado-Hódar, L.M. Madeira, Treatment of textile effluents by the heterogeneous Fenton process in a continuous packed-bed reactor using Fe/activated carbon as catalyst, Chem. Eng. J. 232 (2013) 34–41.
- [18] X. Wei, H. Wu, G. He, Y. Guan, Efficient degradation of phenol using iron-montmorillonite as a Fenton catalyst: Importance of visible light irradiation and intermediates, J. Hazard. Mater. 321 (2017) 408–416.
- [19] X. Wei, H. Wu, F. Sun, Magnetite/Fe-Al-montmorillonite as a Fenton catalyst with efficient degradation of phenol, J. Colloid Interface Sci. 504 (2017) 611–619.
- [20] S. Yang, P. Wu, Q. Yang, N. Zhu, G. Lu, et al., Regeneration of iron-montmorillonite adsorbent as an efficient heterogeneous Fenton catalytic for degradation of Bisphenol A: Structure, performance and mechanism, Chem. Eng. J. 328 (2017) 737–747.
- [21] N.A. Zubir, C. Yacou, J. Motuzas, X. Zhang, J.C. Diniz da Costa, Structural and functional investigation of graphene oxide–Fe3O4 nanocomposites for the heterogeneous Fenton-like reaction, Sci. Rep. 4 (2015) 4594.
- [22] M. May-Lozano, V. Mendoza-Escamilla, E. Rojas-García, R. López-Medina, G. Rivadeneyra-Romero, et al., Sonophotocatalytic degradation of Orange II dye using low cost photocatalyst, J. Clean. Prod. 148 (2017) 836–844.
- [23] N. Ellias, S. Sugunan, Wet peroxide oxidation of phenol over Cerium impregnated Aluminium and Iron- Aluminium Pillared Clays, IOSR J. Appl. Chem. 7 (2014) 80–85.
- [24] H. Bel Hadjltaief, M.E. Galvez, M. Ben Zina, P. Da Costa, TiO2/clay as a heterogeneous catalyst in

photocatalytic/photochemical oxidation of anionic reactive blue 19, Arab. J. Chem. (2014).

- [25] E. Martin Del Campo, R. Romero, G. Roa, E. Peralta-Reyes, J. Espino-Valencia, et al., Photo-Fenton oxidation of phenolic compounds catalyzed by iron-PILC, Fuel. 138 (2014) 149–155.
- [26] L. Djeffal, S. Abderrahmane, M. Benzina, S. Siffert, S. Fourmentin, Efficiency of natural clay as heterogeneous Fenton and photo-Fenton catalyst for phenol and tyrosol degradation, Desalin. Water Treat. 52 (2014) 2225–2230.
- [27] N.H. Abdullah, N.A. Zubir, H. Hassan, Decolourization of methyl orange using iron- immobilize MKSF in UV assisted Fenton-like reaction, AIP Conf. Proc. 1885 (2017).
- [28] S. Wang, A Comparative study of Fenton and Fenton-like reaction kinetics in decolourisation of wastewater, Dye. Pigment. 76 (2008) 714–720.
- [29] I.H. Yoon, G. Yoo, H.J. Hong, J. Kim, M.G. Kim, et al., Kinetic study for phenol degradation by ZVI-assisted Fenton reaction and related iron corrosion investigated by X-ray absorption spectroscopy, Chemosphere. 145 (2016) 409–415.
- [30] S.H.E.E. Joo, A.J. Feitz, Quantification of the Oxidizing Capacity of Nanoparticulate Zero-Valent Iron, 39 (2005) 1263–1268.